

# **Transport system**



#### Transport system (without charger)

For one battery charger (standard version)	
Type: MPC4 (f.e. DBL1600)	ArtNo.
Dimensions transport system (HxWxD): 100(202) x 51 x 62 cm	140526
100(202) X 31 X 82 Cm	
Transport system options:	
Incl. external signal lamp (height 100 cm)	140526/01
Incl. external signal lamp (height 20 cm)	140526/21



# Transport system for B-Housing version (without charger)

For one charger DBL B-Housing	ArtNo.
For mounting external signal lamp	140527
<b>107492/x</b> with mounting kit <b>140591/x</b> prepared	



#### Transport system (multifunctional)

Without accessories	140534
Transport system with mounting device for two DBL in B housing and signal lamps	140534/1
Transport system with mounting device for two DBL2250/3W resp. DBL3000/3W and signal lamps	140534/2
Transport system with mounting device for D-IBM2900 energy buffer system as well as two DBL/3W or DBL-B and external signal lamps	140534/3

# D-IBM2900 / Wallmount



#### D-IBM2900 Energy buffer system for DBL chargers

#### Manufacturing

Ensuring an uninterrupted power supply in the industrial plant area

#### Mobile

Mobile loading unit enables flexible supply in vehicle fleets or rework stations

Art.-No.

107482 (3AC)

107483 (1AC)



#### Wallmount (without charger)

For one charger (standard version) Type: MPC4 (f.e. DBL1600)

**Art.-No.** 140551



#### Wallmount with cable holder

Wallmount with cable bracket incl. mounting and fastening materials for DBL series in B-Housing Version

# Rework Station / Cable spring balancer / Filter box





#### Basic carrier / Rework station

Basic carrier for DBL MPC4 chargers, B-Housing Version

Incl. EU socket combination Not mounted!

Other socket combination on request





#### Cable spring balancer with locking device

Load 1.5...3 kg

Including conductor holder for round cables

**Art.-No.** 140061/1



# D-ILA-F10A1 EMC filter for DBL-Series

**Art.-No.** 140291

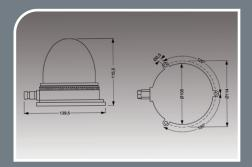
Adaptive filter box to meet ILA EMC requirement on DBL devices

Retrofittable on existing DBL devices

Suitable for DBL1050-14, DBL1200-14 and DBL1600-14

# Signalization







Use of charger with signal lamp during assembly line

#### 🖌 External Signal Lamp

MP(

External signal lamp for charging computers of the DBL MPC4 and MPC9 series

For clear signalling of the charging status on production lines and workshops

PC4 – with 2.5 m cable length	
Without acoustic signalling	107492
Acoustic signalling with LED signal green	107492/2
Acoustic signalling with LED signal yellow	107492/2
Acoustic signalling with LED signal red	107492/2
Mounting set for mounting a signal lamp on the transport system,	140591
mounting height approx. 100 cm	

MPC4 – with 0.5 m cable length

Without acoustic signalling

Acoustic signalling with LED signal green

Acoustic signalling with LED signal yellow

Acoustic signalling with LED signal red

Mounting set for mounting a signal lamp on the transport system, mounting height approx. 20 cm


MPC9 – with 2.5 m cable length

DBL-SIG USB Indicator without acoustic signalling DBL-SIG USB Indicator with acoustic signalling

MPC9 – with 0.5 m cable length

DBL-SIG USB Indicator without acoustic signalling DBL-SIG USB Indicator with acoustic signalling

ArtNo.
107492
107492/20*
107492/21*
107492/22
140591



107489

107489/20

107489/1

107489/10

# Communication



### D-ADAPT-SBB2X25 T-Adapter

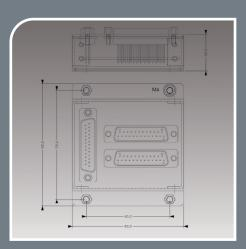
The T-Adapter enables the utilisation of the further functions of the 25 pole DBL interface while at the same time the external signal lamp (DBL-SIG-LR) is connected to the DBL.

**Art.-No.** 140334

Type: MPC4 (f.e. DBL1600)

#### D-ADAPT-SB25 Data Cable

Data cable male-female, 25 pole / 1.8 m





	Mains cable for Europe	Meter
	With Schuko according to IEC-60320 C13	3.0 m
		5.0 m
	Mains cable for USA	Meter
	According to NEMA 5-15	5.0 m
	Mains cable for Australia	Meter
	According to AS3112	5.0 m
	Mains cable for	Meter
	United Kingdom	5.0 m
	According to BS1363	
	Mains cables international	Meter
	(4 set)	5.0 m
	Set consists of 4 mains cables Europe-Schuko • USA / Canada / Japan UK / Ireland / Hong Kong • Australia / New Ze	ealand
	Mains cables international	Meter
	(3 set)	5.0 m
	Set consists of 3 mains cables USA / Canada / Japan • UK / Ireland / Hong k Australia / New Zealand	long

Art.-No.

140502

140501

Art.-No.

140504

Art.-No.

140416

Art.-No.

140413

Art.-No.

140415

Art.-No.

140420



### ✓ Charging cable

16 mm² / 100 m reel Cable for battery charger **Art.-No.** 140509

Art.-No.

140676

Cable/Length	Connection	Charging clamps	ArtNo.
16 mm²/ 3.0 m	Welding connectors	Standard 200A	140707
16 mm² / 5.0 m	Welding connectors	Standard 200A	140708
25 mm² / 5.0 m	Welding connectors	Standard 200A	140710
Standard variants			
Cable/Length	Connection	Charging clamps	ArtNo.
16 mm² / 7.0 m	Welding connectors	Standard 200A	140712
16 mm² / 10.0 m	Welding connectors	Standard 200A	140721
16 mm² / 12.0 m	Welding connectors	Standard 200A	140709
16 mm² / 15.0 m	Welding connectors	Standard 200A	140708/9
16 mm²/ 3.0 m	Welding connectors	Angled 200A	140686
16 mm²/ 5.0 m	Welding connectors	Angled 200A	140687
25 mm² / 5.0 m	Welding connectors	Pressed cable lug M8	140677
16 mm² / 3.0 m	Cable lug M10	Standard 200A	140719
35 mm² / 5.0 m	Cable lug M12	Standard 200A	140660
70 mm²/ 5.0 m	Cable lug M12	Angled 1000A	140756
Charging cable for S	martCharger SC300/SC	500	
6 mm² / 4.0 m	From the BMCS2 connector up to the charging clamps	Fully isolated clamping tongs	140444
Charging cable for S	martCharger SC750		
8 mm²/ 2.0 m	From the MPC50 connector up to the charging clamps	Fully isolated clamping tongs	140454



### Scratch protection for charging cable

For charging cable 5.0 m Prevents damage by the charging cable on the vehicle













#### Cable clamps

completely isolated, fo	or professional applications	ArtNo.
Standard 200A	red	140557
	Black	140558
	Set red and black	140559
		ArtNo.
Set angled 1000A	red and black	140549

Spare part for 200A cable clamps
Handle cover red
Handle cover black

#### **Art.-No.** 140553 140554

Art.-No.

140556

140555

Charging	cable	coupling
----------	-------	----------

Charging cable coupling (plug) Charging cable coupling (socket)

#### Welding connector

Socket / plug for mounting in your own application Mounting plug (minus) Mounting socket (plus)

#### Welding plug / Charging cable coupling set

Set includes Art.-No. 140555, 140556, 140562 and 140563

ArtNo.
140563
140562



#### Mains connection kit

For DBL3000/3W and DBL5500/3W

**Art.-No.** 140742



#### HARTING-plug

HARTING-plug for all DBLxxx/3W HAN-versions (mains connection)

ArtNo.	
140442	

## **Miscellaneous**



Spare parts	ArtNo.
Rubber foot for DBL800	140726
(without illustration)	
Hinged feets frontside	440704
Type: MPC4 (f.e. DBL1600)	140731
(without illustration)	
Carrying handle for product groups Type: MPC4 (f.e. DBL1600)	140728
(Attention – handle is not generally mountable –	
the basic article needs to be prepared ex factory)	
Further spare parts on request	

# Software

#### ✓ D-Tool Service MPC4

Software for fast and easy update of customer-specific firmware (including parameter) via RS232 or USB. Link available via e-mail.

ø	Deutronic ServiceTool:	- Set IDs.30y	-		×		
Γ	Device: DBL1200-14 / SNo. / Software: Bootloader: Connected						
	<ol> <li>Select License-File</li> <li>Select COM-Port</li> <li>Trying to Connect</li> </ol>	COM7			<ul> <li></li> <li></li> <li></li> </ul>		
	[4] Select Version [5] Start Download	Download	M_LG14		<ul> <li></li> <li></li> </ul>		ArtNo.
	[6] Download Bootloader	Not Necessary			×		on request
	[7] Download Firmware						
	[8] Initializing Firmware						
	[9] Download Parameterset						
С		Alle Rechte vorbehalten. / All rights reserved. 84166 Adlikofen / G eutronic Elektronik GmbH. / DEUTRONIC® Registered trademark					

#### **D-Tool Parameterization Tool MPC4**

For PC-based parameterization of DBL MPC4 charging computers and configuration of D-ADAPT-MPC4 network adapter via RS232/USB or Ethernet

Detei Ladecomputer Sphionen Hilfe Suchen Gefundene Geräte	DBL Parameter bei Verbindu	ing auslesen	Admin Logout		
COM: 8 @ 1150°01.     Common Com		Beutronic Batterielader Parametereditor >> 1     Beteinstein Optionen Hile     Beteinstein Optionen Hile     Beteinstein Optionen Hile     Beteinstein Optionen Hile     Beteinstein Optionen Optionen Hile     Beteinstein Optionen Optionen Optionen     Gerät: DBL1050-14     Beteinstein Optionen Optionen Optionen     Beteinstein Optionen Optionen     Beteinstein Optionen Optionen     Beteinstein Optionen Optionen Optionen     Beteinstein Optionen Optionen Optionen Optionen Optionen Optionen     Beteinstein Optionen Optio		DBL Paramete bei Vebindung auslesen  ate-Merzi Kommunikation  DEUTRONIC  DBL105014   V  V  V  V  V  V V V V V V V V V V	Admin Logout
Aktuelle Verbindung: COM-Broadcast	Modus: Auswahl Not c				Verlassen

# Software

🚰 Deutronic Batterielader - Parametereditor 🕞 Login: Al	ADMIN Level: SU	
Datei Ladecomputer Optionen Hilfe	JL Parameter bei Verbindung auslesen	
Serierum Hetzerredadapter Konfiguration Bootloade Firmware Serierum Hotext 1: Bobtoade Firmware Set Number Set Number Bobtoade Firmware Set Number Set Number Bet Nontoring Bet Test / Ident Set Number Set Number Set Number Bet Diagnose Infotext 1: Bobtoate Infotext 2: Set Number Set Number	Ø BBL Update	S017-0;
	Uddezverusch (2 [Mar 10] Del:105/14 (012345789] Spatemane Filer anicksetzen Filer anvenden Filer anicksetzen Filer anvenden	× ×

For DBL battery chargers with MPC4 controller board and D-ADAPT-MPC4 Network Adapter Series

Single-user licence (Microsoft® Windows® operating systems)

Without data cable



## Contact



Deutronic Elektronik GmbH Deutronicstraße 5 D-84166 Adlkofen/Germany Tel.: +49 8707 920-0 E-Mail: sales@deutronic.com www.deutronic.com

## Imprint

#### **Deutronic Elektronik GmbH**

Managing directors: Christian Wanzke, Thomas Wanzke USt-IdNo.: DE 128 947 951 WEEE-Reg.-No.: DE 13739201 Commercial Register: HRB No. 1837 Court of jurisdiction: Landshut / Germany

All technical data measured with nominal input voltage, full load and 25°C ambient temperature, when not otherwise stated. Technical changes and errors excepted. The details in the catalogue and in the data sheets describe products, their characteristics are not guaranteed. Loading with "threshold" values (simple combinations) are permissible without permanent damage to the equipment. Operation of the equipment with threshold values for long periods of time can impair the reliability. The threshold value tolerances are subject to usual fluctuations.



Accessories catalogue Charging Technology